


Standard Hotel Package



MARRIOTT

Standard Hotel Package




Guest Room Signage



3 1/2" x 5 3/4" Guest Room Number



1 1/4" x 1 1/4" Accessible Decal



10" x 23"
Guest Room Fire
Evacuation Plan w/
Room Rate/State
Law Card



MARRIOTT

Standard Hotel Package

Identification Signage



8 3/4" x 4" 2 Line ID Sign



8 3/4" x 4 1/2" 2 Line Id Sign



12 3/4" x 4 1/2" 2 Line ID Sign, Large



7" x 12 3/4" Room ID with Hours

COMPLIMENTARY BREAKFAST

HOURS:

MONDAY - FRIDAY 6:00 AM - 9:00 AM SATURDAY & SUNDAY 7:00 AM - 10:00 AM

10" x 12 3/4" Room ID with Date & Hours





9 1/4" x 8 3/4" Restroom Unisex



9 1/4" x 8 3/4" Restroom Women



9 1/4" x 8 3/4" Restroom Men



Standard Hotel Package

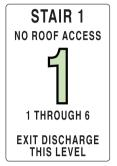
Identification Signage



10" x 12 3/4"
TDD Identification



12 3/4" x 7 3/4" Meeting Room ID 1-2 Lines



18" x 12"
Floor Landing Numbers
Photoluminescent Vinyl



Back Of House Identification Signage



4" x 8 1/4" Back of House Room ID



4" x 8 1/4" Back of House Room ID



4" x 12 1/4" Back of House Room ID Large



9 1/4" x 8 3/4" Back of House Restroom Unisex



9 1/4" x 8 3/4" Back of House Restroom Women



9 1/4" x 8 3/4" Back of House Restroom Men



MARRIOTT

Standard Hotel Package

Informational Signage

TOWELS

TRASH

PLASTIC

1 1/2" x 5" Informational PAPER

WIPES

1 1/2" x 5" Informational DEPRESS BUTTON FOR 5 SECONDS

2 1/4" x 3 3/8" Informational SWITCH TURNS DOORBELL ON OR OFF

2 1/4" x 3 3/8" Informational USE GUEST ROOM KEY CARD

2 1/4" x 3 3/8" Informational

E

3" x 3" Accessible



3" x 3" Hearing Impaired MANAGER ON DUTY

NIGHT AUDITOR

2 3/4" x 10 1/2" Manager on Duty Board

NIGHT AUDITOR

1 1/8" x 10" Manager on Duty Insert

12 1/8" x 9 5/8" Insert Holder This
SpringHill Suites
is owned and
operated by
Smithson Webber
& Associates LLC

8" x 8 1/2" Owner/Operator Board

MAXIMUM OCCUPANCY 20

5 1/2" x 8 3/4" Max Occupancy In case of an emergency, do not use the elevator.
Use the evacuation stairways shown below.

10 1/4" x 7 1/2" Elevator Evacuation Plan THIS DOOR IS
LOCKED FOR YOUR
SAFETY & SECURITY.
USE GUEST ROOM
KEY CARD FOR ENTRY.

6" x 10" Key Card Information PLEASE USE GUEST ROOM KEY CARD OR RING BELL FOR SERVICE.

6" x 10" Key Card Information



MARRIOTT

Standard Hotel Package

Informational Signage



8 3/4" x 10 1/4" Area of Refuge



6" x 10 3/4" Accessible Entrance



6" x 10 3/4" Accessible Entrance



6" x 10 3/4" Accessible Entrance

FOR ASSISTANCE LIFT HANDSET FOR OPERATOR

5" x 10 3/4" Informational

LIFT HANDSET TO DIAL ROOM NUMBER. TO DIAL OUT, DIAL 9.

5" x 10 3/4" Informational FOR ASSISTANCE LIFT HANDSET FOR OPERATOR

5" x 10 3/4" Exterior Informational

EMPLOYEES MUST WASH
HANDS BEFORE
RETURNING TO WORK
LOS EMPLEADOS DEBEN
LAVARSE LAS MANOS ANTES
DE VOLVER AL TRABAJO

5 1/2" x 8 Wash Hands Informational **CYCLE TIMES**

WASHER: 30 MINUTES DRYER: 30 MINUTES

4 1/2" x 10 1/4" Cycle Times Informational

> A COPY OF THE ELEVATOR INSPECTION PERMIT IS LOCATED IN THE GENERAL MANAGER'S OFFICE

5" x 7 3/4" Elevator Inspection Informational

SpringHill Suites Street Name City, State Zip Tel: 555-555-5555 Fax: 555-555-5555

4 5/8" x 6 5/8" Business Center Informational Use of a debit/check card as security or payment for your room immediately places a hold on funds in your checking account. The amount of the room and the places are proposed to the place of the place

6" x 8" Debit Card Informational



SPRINGHILL SUITES® MARRIOTT

Standard Hotel Package

Directional Signage



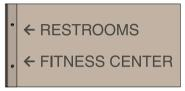
4" x 8 3/4" 1 Line Flag Mount

- ← Pool & Spa
- → 101 122Meeting RoomsBar & GrillRestrooms

7 3/4" x 11" Large 5-6 Line Directional

- → Fitness Center Pool
- ← Meeting Rooms

11" x 5 3/4" Large 3 Line Directional



4" x 8 3/4" 2 Line Flag Mount

→ 301 - 308← 310 - 328

3 1/2" x 9" 1-2 Line Directional

→ 101 - 108← 110 - 118RestroomsPool

5 3/4" x 9" 3-4 Line Directional

→ 301 - 308← 310 - 328

Guest Laundry Located on the 2nd Floor

5 3/4" x 9" 2 Line Directional with Laundry Location



Standard Hotel Package

Clearance Signage

Clearance 13' 6"

10" x 60" Clearance

Recreation Area Signage

EXERCISE ROOM USE

FOR YOUR SAFETY, IT IS REQUIRED THAT YOU OBSERVE THE FOLLOWING:

- REGISTERED GUESTS ONLY
- INDIVIDUALS UTILIZING THIS FACILITY DO SO AT THEIR OWN RISK.
 INDIVIDUALS SHOULD NOT UNDERTAKE EXERCISE ROUTINES UNLESS
- PHYSICALLY QUALIFIED AND HAVE A PHYSICIAN'S APPROVAL
 TO DO SO.
- IT IS HIGHLY RECOMMENDED THAT THE FOLLOWING INDIVIDUALS NOT USE THE EXERCISE EQUIPMENT:
 - -PERSONS UNDER THE INFLUENCE OF ALCOHOL, STIMULANTS OR DEPRESSANTS
 - -UNSUPERVISED CHILDREN UNDER THE AGE OF 16
 - -CHILDREN UNDER THE AGE OF 14
- SHOULD YOU NEED ANY ASSISTANCE PLEASE CONTACT THE FRONT DESK.
- EQUIPMENT SHOULD BE USED IN THE PRESENCE OF OTHERS.
- SHOES AND APPROPRIATE EXERCISING ATTIRE ARE NECESSARY.
 SMOKING IS PROHIBITED.
- ALWAYS PRACTICE SAFETY AND COURTESY TO OTHERS.
- REPORT ANY UNSAFE CONDITIONS TO THE MANAGEMENT.

THANK YOU FOR YOUR ATTENTION AND COOPERATION.

24" x 24" Exercise Room Use

POOL AREA USE

FOR YOUR SAFETY, IT IS REQUIRED THAT YOU OBSERVE THE FOLLOWING:

- REGISTERED GUESTS ONLY.
- ALL CHILDREN UNDER 14 MUST BE WITH AN ADULT.
- RUNNING AND HORSEPLAY ARE PROHIBITED.
- APPROPRIATE SWIM WEAR REQUIRED.
- DIVING STRICTLY PROHIBITED.
- SHIRTS AND SHOES REQUIRED IN THE HOTEL LOBBY.
- GLASSWARE IS NOT PERMITTED WITHIN THE POOL AREA.
- ONLY FLEXIBLE SWIM-AIDS ARE PERMITTED.
- BE AWARE OF DEPTH MARKINGS AT ALL TIMES.
- REPORT ANY UNSAFE CONDITIONS OR VIOLATIONS TO THE MANAGEMENT IMMEDIATELY.
- INDIVIDUALS ASSUME THE RISK FOR ANY INJURIES SUSTAINED WHILE USING POOL FACILITIES.
- ALWAYS PRACTICE WATER SAFETY AND COURTESY.
- SHOWER BEFORE ENTERING POOL
- CHILDREN WHO ARE NOT TOILET TRAINED MUST WEAR SWIM DIAPERS WITH RUBBER PANTS OVER THEM.

THANK YOU FOR YOUR ATTENTION AND COOPERATION.

24" x 24" Pool Area Use



SPRINGHILL SUITES® MARRIOTT

Standard Hotel Package

Recreation Area Signage

MOUTH-TO-MOUTH RESUSCITATION Clear the mouth. Push or pull jaw into a jutting out position. B - BREATHING Pinch nose SHUT. Cover victim's mouth with your mouth. BLOW until chest rises; for BABIES; cover mouth and nose 5. Remove your mouth. Listen for return air. Repeat 12 to 15 times per minute. CAUTION: If a neck injury sign appears, move the lower jaw forward without tilting the head to open the airway. Rest your elbow on the surface which the victim is laying. Move the lower jaw forward with both hands, one on each side.

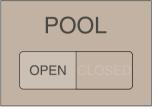
AND IS NOT CONTINUOUSLY MONITORED. THIS FACILITY IS PROVIDED TO OUR GUESTS AS AN AMENITY AND SHOULD NOT BE CONSIDERED A FULL SERVICE FITNESS FACILITY.

GUESTS SHOULD ONLY USE THIS FACILITY AFTER THEY HAVE CONSULTED A PHYSICIAN TO DETERMINE IF THE USE OF THE EQUIPMENT IN THIS FACILITY IS APPROPRIATE

AN AUTOMATED EXTERNAL DEFIBRILLATOR HAS BEEN PROVIDED IN CASE OF AN EMERGENCY.

AS WITH ANY MEDICAL EMERGENCY, 9-1-1 SHOULD BE NOTIFIED PRIOR TO THE RENDERING OF ANY FIRST AID ASSISTANCE.

10" x 10" Automated External Defibrillator



7" x 10" Pool Open/Closed Slider

18" x 20" Mouth-to-Mouth Resuscitation

SPRINGHILL SUITES

7" x 10" Backs Up to Pool Open/Closed Slider Sign



4" x 6" Fire Pit Informational



4" x 6" Fire Pit Informational

Whirlpool Area Use For your safety, it is required that you

observe the following:

- •Registered guests only
- Individuals utilizing this facility do so at their own risk.

 •WARNING No consumption of alcoholic beverages or food is permitted in pool area.
- It is highly recommended that the following individuals not use the whirlpool spa:

 a) persons with present or prior heart disease, high blood pressure, or any chronic health problems.
 b) persons under the influence of alcohol, stimulants or depressants.
 c) pregnant women.
 d) elderly persons.
 e) children under the age of 10.
 f) unsupervised children under the age of 15.
- · Should you need any assistance, please contact management.
- •WARNING: Chemical and PH levels are in accordance with local codes and measured regularly.
- •However, high heat and chemical in this spa may cause fading and/or damage to certain fabrics
- · Always practice water safety and courtesy to others. · Report any unsafe conditions to the management.
- •All persons shall bathe with warm water and soap before entering spa.
- •Any persons known or suspected of having a communicable disease shall not use the spa
- Spitting or blowing the nose in the spa is prohibited. *Do not use alone.

 Observe a reasonable time limit, (preferably not longer than 15 minutes), then shower, cool down and if you wish, return for another brief stay. Long exposures may result in nausea, dizziness or fainting.
- *Food and glass objects are not permitted in spa area. *Maximum temperature 104° Fahrenheit.

 MAXIMUM BATHING LOAD

Thank you for your attention and cooperation.

19" x 24" Whirlpool Spa Area Use



Standard Hotel Package

Recreation Area Signage

NO LIFEGUARD ON DUTY

7" x 10" Pool Open/Closed Slider



15" x 14 1/2" Warning! No Diving

NO DIVING

8" x 36" No Diving

Parking Signage

NOTICE

You are parking and leaving your vehicle at your own risk. Please lock all doors and windows after removing any property or valuables from the vehicle. The hotel will not, in any event, be liable for loss or damage to your vehicle or property.

16" x 16" Parking Informational

